



# Year 5 PSHE Autumn Term

This term in PSHE, we have two main topics: peer pressure, smoking and puberty.

Our Key Learning Objectives		
I can identify a time when I have felt peer pressure.		
I can explain how it feels to be pressured into something.		
I can be strong and make my own decisions, understanding I am responsible for my own actions.		
I can identify the affects smoking has on the body.		
I understand addiction and how it ruins lives.		
I can explain the changes that happen to my body.		
I know to treat others with respect, when their bodies are changing.		

Tick the green box if you fully understand and can explain your knowledge to someone else. Tick the orange box if you understand a bit but would need some help to explain it to someone else. Tick the red box if you are still learning to understand.

## **Key Words**

#### <u>Peer</u>

a person of the same age



## <u>Responsible</u>

having an obligation to do something, or having control over actions



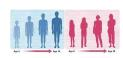
## **Addiction**

the fact or condition of being addicted to a particular substance or activity.



# <u>Puberty</u>

when a child's body begins to develop and change as they become an adult.



#### Pressure

the use of persuasion or intimidation to make someone do something



#### Nicotine

a toxic yellowish oily liquid which is in a cigarette.



#### Discrimination

Treating a group or person unfairly because of their race, sex, etc.



## <u>Respect</u>

a feeling of deep admiration for someone or something



## Write down any questions you would like to explore further.

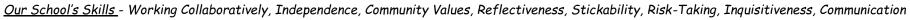
- •
- •

Our School's Skills - Working Collaboratively, Independence, Community Values, Reflectiveness, Stickability, Risk-Taking, Inquisitiveness, Communication



# Beacon 3

- I explain what my rights and responsibilities are as a British citizen
- I can describe with detail different ways to be healthy
- I can describe with detail how to use the internet safely
- I can use scientific vocabulary to explain how bodies change during puberty





# Year 5 PSHE Spring Term

This term in PSHE, we have two main topics: friendships, anger and image sharing.

Our Key Learning Objectives	Tick the green box if	
I can describe my qualities and the qualities of my friends.	fully understand and	
I can identify ways that I can look out for others.	explain your knowledg someone else. Tick	•
I can talk about things that make me angry.	orange box if you un	
I know how to self-soothe.	stand a bit but would some help to explain	
I understand my hidden chimp and am learning to control it.	someone else. Tick the	e red
I can identify images that are appropriate to share online.	box if you are still lea	irning
I can explain why some images are inappropriate to share.	To under stand.	

## **Key Words**

## Qualities



**Enclusion** Including or being ncluded in a group structure.



Self-Soothe behaviour an individual uses to requlate their emotional



Inappropriate

Not right or suited for some purpose or situation



Friendship A friend is a person that someone likes or knows.



Anger

a strong emotion brought on by a person or thing that causes great pain or trouble



Hidden Chimp

learn how to say sorry by seeing that the human in you wants to say sorry but the chimp inside you



Image sharing

Sending a photo for other people to see on social media or by text message.



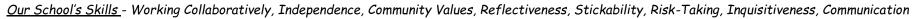
Write down any questions you would like to explore further.

Our School's Skills - Working Collaboratively, Independence, Community Values, Reflectiveness, Stickability, Risk-Taking, Inquisitiveness, Communication



# Beacon 3

- I explain what my rights and responsibilities are as a British citizen
- I can describe with detail different ways to be healthy
- I can describe with detail how to use the internet safely
- I can use scientific vocabulary to explain how bodies change during puberty



# Rimary School

# Year 5 PSHE Summer Term

This term in PSHE, we have two main topics: enterprise and inclusion and acceptance.

Our Key Learning Objectives		
I can understand and explain why people might want to save money.		
I can identify ways in which I can help out at home.		
I can budget for items I would like to buy.		
I can recognise ways to make money and the early stages of enterprise.		
I can identify some of the ways in which we are different.		
I can explain some of the elements which help us to have a diverse economy.		
I can describes strategies to overcome barriers and promote diversity and inclusion.		

Tick the green box if you fully understand and can explain your knowledge to someone else. Tick the orange box if you understand a bit but would need some help to explain it to someone else. Tick the red box if you are still learning to understand.

## **Key Words**

#### **Enterprise**

A project that requires boldness or energy. A company or



## **Inclusion**

Including or being included in a group or structure.



#### Stereotype

A set idea people have about what someone or something is like.



#### <u>Diversity</u>

An understanding that people are unique and can exist together in a



## **Contribution**

Something you do that helps achieve an end result.



#### Acceptance

Agreeing that a person is equal to you or your group, despite their



#### Discrimination

Treating a group or person unfairly because of their race, sex, etc.



#### Entitled

The right to do, have or say something.



## Write down any questions you would like to explore further.

- •
- •
- •

Our School's Skills - Working Collaboratively, Independence, Community Values, Reflectiveness, Stickability, Risk-Taking, Inquisitiveness, Communication



# Beacon 3

- I explain what my rights and responsibilities are as a British citizen
- I can describe with detail different ways to be healthy
- I can describe with detail how to use the internet safely
- I can use scientific vocabulary to explain how bodies change during puberty