



### Year 2 Autumn

This term in RE, we are exploring

Our Key Learning Objectives		
I can list some signs and symbols from the religions I have learnt in the past.		
I can identify Signs and Symbols that are important to Christians .		
I can identify Signs and Symbols that are important to Muslims.		
I can explain why these signs and symbols are important to their religions and people.		
I can retell the Christmas Story		
I understand Christians beliefs and practices around Christmas		
I can explain why we give gifts at Christmas		

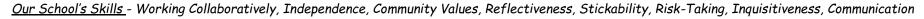
Tick the green box if you fully understand and can explain your knowledge to someone else. Tick the orange box if you understand a bit but would need some help to explain it to someone else. Tick the red box if you are still learning to understand.

#### Key Words

Religious Sign a mark by which something is shown	believes in Jesus Christ	Symbolic Behaviour actions are used to represent something	Wise Men a man of unusual learning	Frankincense	<u>Christmas</u> a Christian celebration of Jesus Birthday
Religious Symbol a representation ++ 0 0 0 + 1	the religion of Islam	Worship used to address an important person or thing.	Gold	Myrrh	Gift a present or good deed

### Write down any questions you would like to explore further.

- •
- •
- •





- Notice and respond sensitively to some similarities between different religions
- Explore and develop their knowledge and understanding of religions and world views, recognising their local, national and global contexts
- Use appropriate vocabulary to think, talk, ask and answer big questions about religion and belief
- Begin to articulate key beliefs, practices and experiences at the heart of the religions and between communities





## Year 2 Spring

This term in RE, we are exploring

Our Key Learning Objectives		
I can identify some places that are special to me and my family.		
I can explain why Christians go to Church		
I can talk about what Christians do when they are at the Church		
I can retell the story of Easter through Role-play or drawing		
I can explain why Good Friday is the most important day of the year for Christians		
I understand why Easter is important to Christians		

Tick the green box if you fully understand and can explain your knowledge to someone else. Tick the orange box if you understand a bit but would need some help to explain it to someone else. Tick the red box if you are still learning to understand.

#### **Key Words**

<u>Special</u> something or
someone that means a lot
to you

bread and wine are blessed



Altar a table where the Pulpit where the priest de-



Palm Sunday the Sunday before Easter, on which Christ's entry into Jerusalem is celebrated

Last Supper the final meal Jesus shared by Jesus and his disciples



Church a Christian place of worship



**Lectern** a stand where the **Good Friday** the Friday Bible is read from

before Easter Sunday when Jesus died

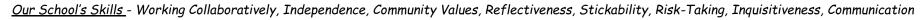
**Miracle** an extraordinary and welcome event

<u>Cross</u>



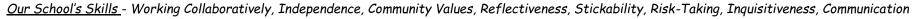
Ceremonies a formal religious or public occasion

Write down any questions you would like to explore further.





- Notice and respond sensitively to some similarities between different religions
- Explore and develop their knowledge and understanding of religions and world views, recognising their local, national and global contexts
- Use appropriate vocabulary to think, talk, ask and answer big questions about religion and belief
- Begin to articulate key beliefs, practices and experiences at the heart of the religions and between communities





### Year 2 Summer

This term in RE, we are exploring

Our Key Learning Objectives		
I can identify people who are important to me and explain why.		
I can identify the religious leaders for Christianity and Islam.		
I can explain why it is necessary to have a religious leader.		
I can give my views on who I think God is.		
I can answer the question 'why am I here?' and talk about myself positively.		
I can explain what Pandora's box is.		


**Key Words** 



Tick the green box if you fully understand and can explain your knowledge to someone else. Tick the orange box if you understand a bit but would need some help to explain it to someone else. Tick the red box if you are still learning to understand.

Write down any questions you would like to explore further.

- •
- •
- •





- Notice and respond sensitively to some similarities between different religions
- Explore and develop their knowledge and understanding of religions and world views, recognising their local, national and global contexts
- Use appropriate vocabulary to think, talk, ask and answer big questions about religion and belief
- Begin to articulate key beliefs, practices and experiences at the heart of the religions and between communities





### Year

### This term in RE, we are exploring

Our Key Learning Objectives			Tick the green box if you
			fully understand and can
			explain your knowledge to someone else. Tick the
			orange box if you under-
			stand a bit but would need
			some help to explain it to
			someone else. Tick the red box if you are still learning
			to understand.
Key Words			
Write down any questions you w	ould like to explore further.		
•			
•			
•			

Our School's Skills - Working Collaboratively, Independence, Community Values, Reflectiveness, Stickability, Risk-Taking, Inquisitiveness, Communication







### Year

### This term in RE, we are exploring

Our Key Learning Objectives			Tick the green box if you
			fully understand and can
			explain your knowledge to someone else. Tick the
			orange box if you under-
			stand a bit but would need
			some help to explain it to
			someone else. Tick the red box if you are still learning
			to understand.
Key Words			
Write down any questions you w	ould like to explore further.		
•			
•			
•			

Our School's Skills - Working Collaboratively, Independence, Community Values, Reflectiveness, Stickability, Risk-Taking, Inquisitiveness, Communication

